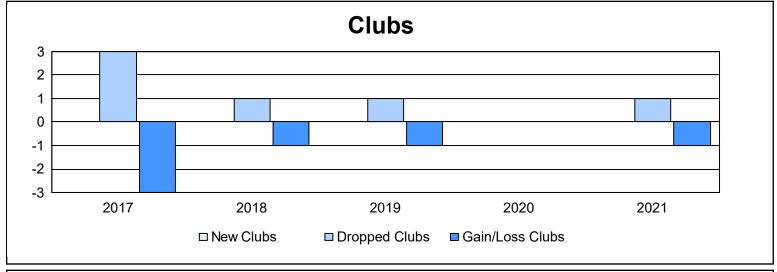
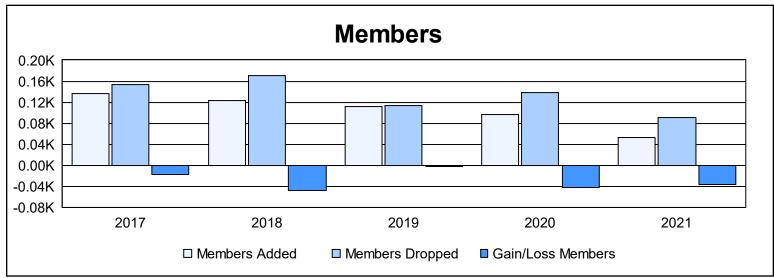
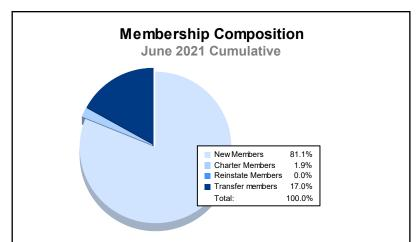
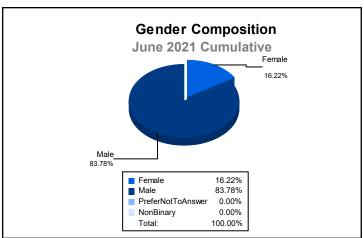
District 114 O As of June 2021 Cumulative

Year	New Clubs	Dropped Clubs	Gain/ Loss Clubs	New Members	Charter Members	Reinstate Members	Transfer Members	Total Member Added	Total Members Dropped	Gain/ Loss Members
2016-2017	0	3	-3	121	0	0	15	136	153	-17
2017-2018	0	1	-1	100	0	1	22	123	171	-48
2018-2019	0	1	-1	105	2	2	3	112	114	-2
2019-2020	0	0	0	87	0	0	9	96	138	-42
2020-2021	0	1	-1	43	1	0	9	53	90	-37
Average	0	1	-1	91	1	1	12	104	133	-29









MBR0065 Page 2 of 2 8/17/2021 9:41:08AM